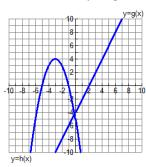
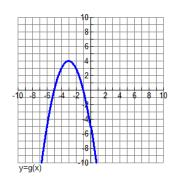
Target 1: I understand how to evaluate composite functions using a graph.

1. The graphs of y = g(x) and y = h(x) are shown in the graph below. Approximate the value of g(h(-4)).



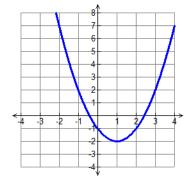
Target 2: I understand how to sketch graphs of composite functions.

1. The graph of y = g(x) is how in the graph below. Sketch the graph of y = g(x-5)-4 on the same grid.



Target 3: I understand the meaning of function expressions as related to the graph.

1. Find f(3) and f(2). Illustrate the meaning of f(3)-f(2) on the graph below.



2. Illustrate the meaning of $\frac{f(2)-f(0)}{2-0}$ on the graph below.

